All technical data refer to the measure mm

RIVKLE® Mandrel

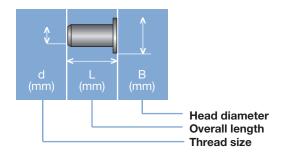
Spare threaded mandrel to set RIVKLE® blind rivet studs.

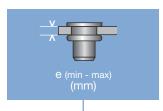
For setting tools RIVKLE $^{\! \rm I\!R}$ P2005, P1007, P2007 and B2007.



Technical information can be found on the last page.

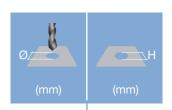
Diameter	Article number	For
(d)		tool type
M 4	37611304020	P1007, P2005, P2007, B2007
M 5	37611305020	P1007, P2005, P2007, B2007
M 6	37611306020	P1007, P2005, P2007, B2007
M 8	37611308020	P1007, P2005, P2007, B2007
M 10	37691310020	P1007, P2005, P2007





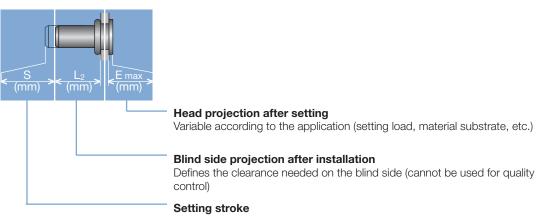
Grip range

Defines the range of total thickness of the customers part (even if it consists of more than one layer)

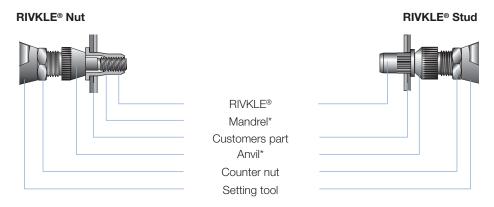


Hole geometry

If round -> diameter If hexagonal -> wigth across flats



Difference of total length before and after installation



in accordance to chosen RIVKLE®

